



# TruExterior®



Siding & Trim

## TruExterior® Siding & Trim Project Estimator


### Craftsman Collection™ Siding

V-Rustic				Cove/Dutch Lap			
							
Nominal	Actual	Reveal	Boards per square 16' Length	Nominal	Actual	Reveal	Boards per square 16' Length
1 x 6	11/16" x 5-1/2"	5"	15	1 x 6	11/16" x 5-1/2"	4-31/32"	15
1 x 8	11/16" x 7-1/2"	7"	11	1 x 8	11/16" x 7-1/4"	6-23/32"	12
1 x 10	11/16" x 9-1/2"	9"	9	1 x 10	11/16" x 9-1/4"	8-23/32"	9

Channel				Channel Bevel			
							
Nominal	Actual	Reveal	Boards per square 16' Length	Nominal	Actual	Reveal	Boards per square 16' Length
1 x 6	11/16" x 5-1/2"	4-31/32"	15	1 x 6	11/16" x 5-1/2"	4-31/32"	15
1 x 8	11/16" x 7-1/4"	6-23/32"	12	1 x 8	11/16" x 7-1/2"	6-31/32"	11
1 x 10	11/16" x 9-1/4"	8-23/32"	9	1 x 10	11/16" x 9-1/2"	8-31/32"	9

Reversible Shiplap-Nickel Gap			
			
Nominal	Actual	Reveal	Boards per square 16' Length
1 x 4	11/16" x 3-1/2"	3-3/32"	24
1 x 6	11/16" x 5-1/2"	5-3/32"	15
1 x 8	11/16" x 7-1/4"	6-13/16"	11
1 x 10	11/16" x 9-1/4"	8-13/16"	9



[TruExterior.com](http://TruExterior.com)

